OPTIONAL TYRES AND SPARES

RS250L	HARD front lowered tires (x4)
RS251S	Rear tires SOFT 22 shore (x4)
RS251G	Rear tires NEW G25 racing compound (x4)
RS251SG	Rear tires SUPEGRIP 15 s hore (x4)
RS251 -R	Rear tires "RACE" 35 shore (x2)
RS253S	Rear wheels + sponge tires + M3 screws "glued"
RS254	Sponge tires (x2)
RS208A	Brass "nut" H1.0mm - ZERO FLOATING (x4)
RS208B	Brass "nut" H2.0mm - (x4)
RS208C	Brass "nut" H2.5mm - (x4)
RS208D	Brass "nut" H3.0mm - (x4)
S-409S	Brass bearings for axle holders 3/32" axle (x2)
S-421A	Screws M2x6 Sink Head for Allen Key 1.3mm (x10)
S-421C	Screws M2x4 Sink Head for Allen Key 1.3mm (x10)
RS227	Nylon with aluminum hub AW spur gear 24T - Ø 14mm + M3 screw (x1)
RS228	Nylon with aluminum hub AW spur gear 25T - Ø 14.5mm + M3 screw (x1)
RS229	Nylon with aluminum hub AW spur gear 26T - Ø 15.0mm + M3 screw (x1)
RS230	Nylon with aluminum hub AW spur gear 27T - Ø 15.5mm + M3 screw (x1)
RS231	8T brass pinion Ø 5.0mm (x2)
RS233	10T brass pinion Ø 6.0mm (x2)
RS234A	Rubber covers for body post 4.0mm - H 0.5mm BLUE (x4)
RS234B	Rubber covers for body post 4.0mm - H 1.0mm BLACK (x4)
RS234C	Rubber covers for body post 4.0mm - H 1.5mm WHITE (x4)
RS234D	Rubber covers for body post 4.0mm - H 2.0mm RED (x4)
RS213B	Brass body "flat head" screws for 1.5mm Allen Key (x4)
RS226	Nylon with aluminum hub AW spur gear 23T - Ø 13,5mm + M3 screw (x1)





PORSCHE 934/5 SPARE PARTS

RS500	Full white body kit
RS501	White body parts set
RS502	Clear parts set (windows + lights)
RS503	Lexan cockpit set
RS504	Aluminum anodized body plate
RS505	Aluminum anodized chassis plate
RS243	Unpainted wheel inserts - FUCHS type
RS244	Unpainted wheel inserts - BBS type
RS245	Unpainted wheel inserts - BBS TURBO type



Prototype



www.revoslotcar.com revoslot@revoslotcar.com

PORSCHE

934

/ 3 2 S C A L E



Danny Ongais



WHITE KIT RS0270 Porsche 934 Full White kit

Professional mechanics

High quality components



RS252 Front RS253 Rear aluminum wheels + M3 screws

RS224

3x46mm steel axles

RS255 Front axle holders + screws (x2)

RS255S (optional) Front axle holders for indipendent axle (x2)

RS208 Brass nuts (x4) + screws for chassis floating



RS211 21000 rpm

RS251 Rear tyres STANDARD 30 shore (x4)



RS256 Rear axle holders + screws (x2)

Brass axle

spacers





S-410 Ball bearings 3x6mm flanged (x2)



3x50mm steel axles



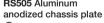


RS227 Nylon with aluminum hub AW spur gear 24T - Ø 14mm + M3 screw (x1)

RS232

Floating

chassis RS505 Aluminum



adjustable




RS210SP Guide spring (x2)



Aluminum anodized body plate

BS213 Full set of screws






RS223 Aluminum motor











RS225A (optional) 3x13.75mm steel front